WHYT1770 **Series**

Introduction

- ROHS, Halogen Free and REACH compliance
- High rated current
- 125℃ maximum total temperature operation
- 17.5×17.15×7.0mm maximum surface mount package
- Low core loss
- Ultra low buzz noise due to molding construction

Applications

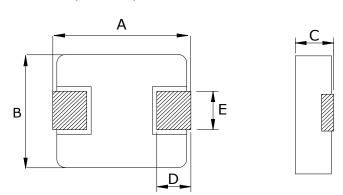
- · Laptops and PCs
- Switch and servers
- Base stations
- DC/DC converters
- Battery powered devices
- SSD modules

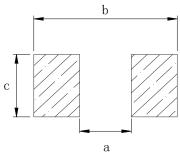
Product Identification

<u>W</u>H ΥT 1770 --2R2 M (5)(4)

- WH ----- Company Name Code
- 2 YT ----- Series name
- ③ 1770 ----- Dimension
- ④ 2R2 ----- Inductance Value (2R2 = 2.2μH)
- ⑤ M -----Inductance Tolerance (M= ± 20%)

Dimensions (unit:mm)





Recommend Land Pattern

Α	В	С	D	Е	a typ	b typ	c typ
17.15±0.35	17.15MAX	7.0MAX	2.5±0.5	12.0±0.3	11.2	18.2	12.8



Marking

The inductor is marked with a 3-digit code

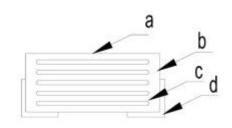
Nominal	Nominal Inductance				
Example	Nominal Value				
1R0	1.0 µH				
100	10 µH				
101	100 µH				

Note: Using Ink for marking

1R0

Structure and Components

Symbol	Components	Material
а	MARKING	Ink(black)
b	CORE	Alloy Sponge Powder
С	WIRE	Polyurethane copper wire
d	Terminal	Copper plated with Sn





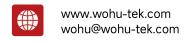


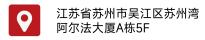
Suzhou Voohu Electronic Technology Co., Ltd.

	Inductance	DC Resistance	Saturation Current	Heating Rating Current
Part No.	L0 (µH)	DCR (mΩ)	Isat (A)	Irms (A)
	±20 %, 100 kHz, 1V	MAX.	TYP.	TYP.
WHYT1770-2R2M	2.2	2.5	34	29
WHYT1770-3R3M	3.3	3.95	30	24
WHYT1770-4R7M	4.7	4.75	24	21
WHYT1770-6R8M	6.8	7.5	22	17
WHYT1770-8R2M	8.2	8.7	20	13
WHYT1770-100M	10	9.9	19	12
WHYT1770-150M	15	17	14.5	11
WHYT1770-220M	22	23	11.5	8.5
WHYT1770-330M	33	37	10	8
WHYT1770-470M	47	47	7.5	6
WHYT1770-680M	68	85	6.5	5.2
WHYT1770-101M	100	130	5	3.7

Notes

- 1. All test data is referenced to 25 °C ambient
- 2. Operating temperature range 55 °C to + 125 °C
- 3. Irms (A):DC current (A) that will cause an approximate ΔT of 40 °C(reference ambient temperature is 25 °C)
- 4. Isat(A):DC current (A) that will cause L0 to drop approximately 30 %
- 5. The part temperature (ambient + temp rise) should not exceed 125 °C under worst case operating conditions. Circuit design, component placement, PWB trace size and thickness, airflow and other cooling provisions all affect the part temperature. Part temperature should be verified in the end application.



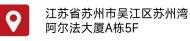




苏州沃虎电子科技有限公司 Suzhou Voohu Electronic Technology Co., Ltd.

Mechanical Relia	bility		
Item	Specification and Requirement	Test Method	
Solderability	1. No case deformation or change in apperarance2. New solder coverage More than 95%	1.Preheat: $155^{\circ}\mathbb{C}\pm5^{\circ}\mathbb{C}$, $60S\pm2S$ 2.Tin: lead-free. 3.Temperature:240 $\mathbb{C}\pm5^{\circ}\mathbb{C}$, flux $3.0S\pm0.5S$.	
Mechanical shock	 1. No case deformation or change in apperarance 2. △L/Lo ≦ ± 10% 	 Acceleration: 100G Pulse time:: 6ms 3 times in each positive and negative direction of 3 mutual perpendicular directions 	
Mechanical vibration	 1. No case deformation or change in apperarance 2. △L/Lo ≤ ±10% 	 Reflow: 2times Frequency: 10HZ~55HZ~10HZ, 20 Min/Cycles Amplitude: 1.52 mm Directions: X,Y,Z Time: 12 cycle / direction 	
Endurance Relia	bility		
Item	Specification and Requirement	Test Method	
Thermal Shock	Inductance change: Within \pm 10% Without distinct damage in appearance	 First -55℃ for 30 minutes, last 125℃ for 30 minutes as 1 cycle. Go through 1000 cycles. Max transfer time is 3 minutes. Measured at room temperature after placing for 24±2 hours 	
Humidity Resistance	Inductance change: Within \pm 10% Without distinct damage in appearance	1.Reflow 2 times, 2.85 $^\circ\!$	
Low temperature storage	Inductance change: Within \pm 10% Without distinct damage in appearance	1. Temperature: -55 \pm 2°C 2. Time: 1000 hours 3. Measured at room temperature after placing for 24 \pm 2 hours	
High temperature storage	Inductance change: Within \pm 10% Without distinct damage in appearance	1. Temperature: +125 \pm 2°C 2. Time: 1000 hours 3. Measured at room temperature after placing for 24 \pm 2 hours	





Suzhou Voohu Electronic Technology Co., Ltd.

Recommended Soldering Technologies

(1)Re-flowing Profile

Preheat condition: 150 ~200 °C/60~180sec.

Allowed time above 217°C: 80~120sec.

Max temp: 260°C

Max time at max temp: 10 sec.

Solder paste: Sn/3.0Ag/0.5Cu

Allowed Reflow time: 2x max



Iron soldering power: Max. 30W

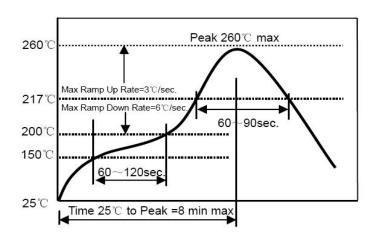
Pre-heating: 150°C/60sec.

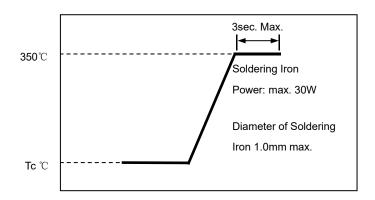
Soldering Tip temperature: 350 ℃ Max.

Soldering time: 3sec. Max.

Solder paste: Sn/3.0Ag/0.5Cu

Max.1 times for iron soldering



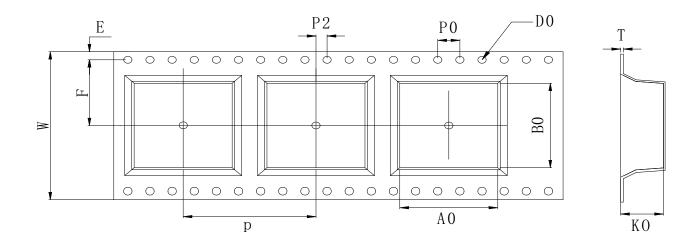




Suzhou Voohu Electronic Technology Co., Ltd.

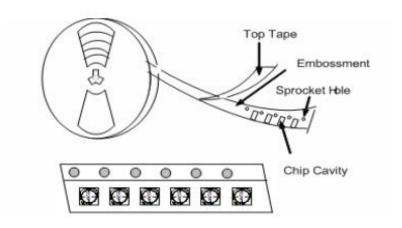
Packaging Information

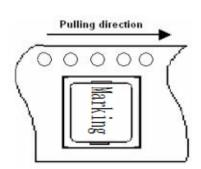
(1) Tape Packaging Dimensions (Unit: mm)



Ti vo a	Tape dimensions (mm)										
Туре	W	Р	P0	P2	D0	Т	A0	В0	K0	E	F
YT1770	32	24	4.0	2.0	1.5	0.5	17.5	18.1	7.3	1.75	14.2
1	± 0.3	± 0.1	± 0.1	± 0.1	± 0.1	± 0.05	± 0.1				

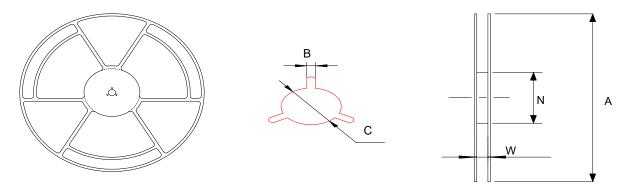
Taping Drawings (UNIT:mm)





Suzhou Voohu Electronic Technology Co., Ltd.

(2) Reel Dimensions (Unit: mm)



А	W	N	В	С
330±2.0	32.0±0.5	97±0.5	2.3±0.3	13.0±0.2

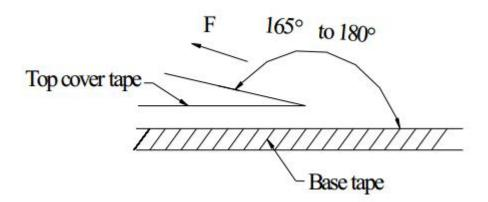
(3) Packaging Quantity(PCS)

Tyroo	Standard Quantity					
Туре	Reel	Inner box	Carton box			
YT1770	200 pcs / reel	2Reel / box (400 pcs)	3 Middle boxes, (1200 pcs)			

(4) Peel force of top cover tape

The peel speed shall be about 300mm/minute

The peel force of top cover tape shall be between 0.1 to 1.3 $\ensuremath{\text{N}}$



Suzhou Voohu Electronic Technology Co., Ltd.

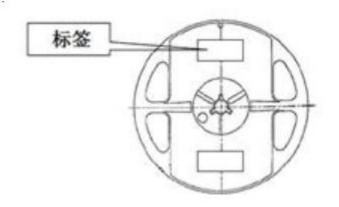
(5) Reel Label

Label on the reel

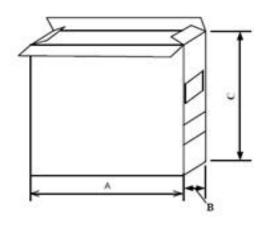
- Customer's part Number
- Lot Number
- Quantity
- · date code

Shipping Label

- · Customer's part Number
- Manufacturer's part Number
- Quantity
- · date code

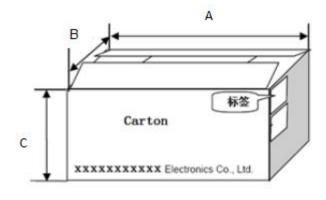


(6) Inner Box



Packaging type	A (nm)	B (non.)	C (mm)	
lnner box	335	70	340	

(7) Carton



Packaging type A (mm)		B (mm)	C (mm)	
type	360	360	360	

